















YOUR I-9 PROGRAM UNDER THE ICE MAGNIFYING GLASS

Prepared for South Florida Hospitality Human Resources Association

February 2016

©Gunster, Yoakley & Stewart, P.A.



Raiders of the Worksite Have Been ...





... Replaced by Forensic Document Examiners





Overview

"BEGIN THE I-9 PROCESS WITH THE END IN MIND"

- The EEV Framework
- Preparing for the 'ICE Age'
 - Why employers are sanctioned
 - Government audits Silent Worksite Raids
 - Penalties
 - Passing forensic ICE auditor scrutiny
- ICE Mindset What is your IMAGE
- E-Verify
- Electronic I-9s "Buyer Beware"
- Comprehensive Compliance Program



EEV Framework

Employers are forbidden from knowingly hiring individuals who do not have work authorization in the U.S.

- Essentially self-policing
- Employees are required to certify
 - Who they are
 - Where they live
 - What their immigration status is
- <u>Employees</u> must present documentation that establishes:
 - Identity they are who they say they are
 - Employment Authorization




EEV Framework (continued)

- Employers must:
 - Verify that the presented documentation appears to be genuine and relates to the employee
 - Ensure proper completion of the I-9 to document the identity and work authorization of the employee
- Employers must ensure that employees remain authorized to work



Preparing for the "ICE Age"





Why Employers are Sanctioned

- Knowingly employing or continuing to employ unauthorized aliens
- Paperwork violations in I-9 process
- Discrimination based upon national origin or citizenship status
- Document abuse
- Other criminal violations



I-9 Inspection Fallout

Unauthorized Workers

- Chipotle fired or lost half of its 900 employees in Minnesota as well as workers in Washington D.C. and Virginia and spent over \$1 million in legal fees related to the I-9 audit
- American Apparel lost 1,800 workers (a quarter of its workforce) and faces a class action lawsuit alleging it made false statements about its hiring practices resulting in negative financial performance
- 7-Eleven franchisees and operators on Long Island and in Virginia lost their fourteen franchises, forfeited five houses worth \$1.3 million, paid back wages of \$2.6 million, and face sentencing for up to 20 years in prison



I-9 Inspection Fallout (continued)

Unlawful Discrimination

- Imagine Schools, Inc. agreed to pay over \$20,000 in back pay plus interest and civil penalties for unlawful discrimination by improperly terminating an employee in connection with reverification.
- Security Technology Inc. agreed to pay back pay to a lawful permanent resident for unlawful discrimination after improperly requiring the employee to present a Green Card despite the fact he had already presented a driver's license and social security card.
- BAE Systems Ship Repair Inc. paid over \$50,000 in back pay and the settlement required training, adoption of written policies and procedures, and mandatory I-9 inspections for 3 years - all based on the improper suspension of one Lawful Permanent Resident 11

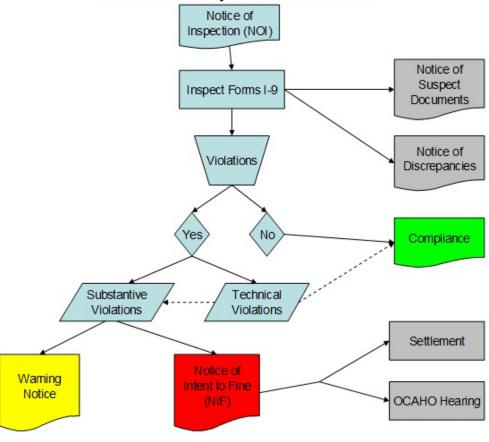


Government Audits



Silent Worksite Raids

Form I-9 Inspection Process





What to Expect in the Event of a Government Audit

- Government Agencies include ICE or DOL
- Are you likely to be selected for audit?
 - Target of a specific lead
 - Random selection within targeted industry
- Notification
 - Three-day advance notice
 - Subpoena
 - Civil or criminal search warrant



What to Expect in the Event of a Government Audit (cont.)

- Key actions to take
 - Follow company policy on cooperation
 - Notify employer and counsel immediately
 - Know who can consent to agent requests
 - Provide photocopies, not originals if possible (retain photocopies of all original documents provided)
 - Get agent's name, phone #, business card



Notice of Inspection

Notice Provisions

- Addressed to a specific employer is this your company?
- Original I-9s and attachments for all current employees and employees terminated during the past 12 months
- Employee listing in electronic format (excel spreadsheet on a CD-rom) name, DOB, date hired, date terminated, SSN
- Payroll register for last payroll period processed
- Copy of Articles of Incorporation
- Social Security Administration Correspondence (No-Match Letter Procedures)
- Evidence of participation in E-Verify and/or the Social Security Number Verification Service
- Business Entity Questionnaire
- Employer Interview Questions



I-9 Inspection Outcomes

- Educational visit (don't count on it)
- Notice of Inspection Results "Compliance Letter"
- Warning Notice
- Notice of Technical or Procedural Failures
- 10-day opportunity to cure "technical" or "procedural" <u>but not</u> "substantive"
- Notice of Suspect Documents specific action required and employer and employee given opportunity to present additional documentation
- Notice of Discrepancies ICE unable to determine employment eligibility. Employer and employee given opportunity to produce other documentation
- Notice of Intent to Fine
- Settlement
- Appeal to OCAHO
- Referred to U.S. Attorney



Substantive vs. Procedural Errors



Penalties: Red = Substantive Yellow = Technical



Employment Eligibility Verification

Department of Homeland Security U.S. Citizenship and Immigration Services USCIS Form I-9 OMB No. 1615-0047 Expires 03/31/2016

▶START HERE. Read instructions carefully before completing this form. The instructions must be available during completion of this form. ANTI-DISCRIMINATION NOTICE: It is illegal to discriminate against work-authorized individuals. Employers CANNOT specify which document(s) they will accept from an employee. The refusal to hire an individual because the documentation presented has a future expiration date may also constitute illegal discrimination.

ast Name (Family Name)	First Name (Given Name	e) Middle Initial	Other Names	Used	(if anv)
ddress (Street Number and Name)	Apt. Number	City or Town	St	ate	Zip Code
ate of Birth (mm/dd/yyyy) U.S. Social Secu	rity Number E-mail Addre	55		Tele	phone Number
m aware that federal law provides for nnection with the completion of this	form.		or use of fa	alse d	ocuments in
ttest, under penalty of perjury, that I a A citizen of the United States	am (check one of the f	ollowing):	38		12
A noncitizen national of the United Sta A lawful permanent resident (Allen Re		S Number's	*		-
An alien authorized to work until (expirations)		*	. Some aliens	may w	vite "N/A" in this field.
For aliens authorized to work, provide	your Alien Registration	Number/USCIS Number O	R Form I-94	Admis	sion Number:
1. Alien Registration Number/USCIS i	Number	*			
OR		*		Do	3-D Barcode Not Write In This Sp
2. Form I-94 Admission Number:		- 15		1	
If you obtained your admission num		the second section of the second	Halland .	1	Tall 1
States, include the following:	iber from CBP in confre	aton with your arrival in the	Othred		
States, include the following.			*		
Foreign Passport Number:			*		
			*		× .
Foreign Passport Number:	s Foreign Passport Num	ber and Country of Issuanc	* e fields. (Sec	e înstr	uctions)
Foreign Passport Number:	ส Foreign Passport Num	ber and Country of Issuanc	e fields. (See		
Foreign Passport Number: Country of Issuance: Some aliens may write "N/A" on the	s Foreign Passport Num	ber and Country of Issuanc	1		
Foreign Passport Number: Country of Issuance: Some aliens may write "N/A" on the			Date (mm/	ddlyssys):
Foreign Passport Number: Country of Issuance: Some aliens may write "N/A" on the Ignature of Employee:	ation (To be completed	: I and signed if Section 1 is p	Date (mm/s	dd/yyyy e pers	on other than the
Foreign Passport Number: Country of Issuance: Some aliens may write "N/A" on the ignature of Employee: reparer and/or Translator Certific mployee.) Ittest, under penalty of perjury, that I formation is true and correct.	ation (To be completed	: I and signed if Section 1 is p	Date (mm/s	dd/yyyy a pers best	on other than the
Foreign Passport Number: Country of Issuance: Some aliens may write "N/A" on the greature of Employee: reparer and/or Translator Certific inployee.)	ation (To be completed	: I and signed if Section 1 is p	Date (mm/ovepared by	dd/yyyy a pers best	on other than the

- Substantive unless stated in Section 2 or 3 or a legible copy is attached
- ** Substantive unless a legible copy is attached

Form I-9 03/08/13 N Page 7 oi

Penalties: Red = Substantive Yellow = Technical

List A Identity and Employment A coment Title: suing Authority:			ist B		-		10252		
cument Title: suing Authority:			entity		А	ND Em	List C	: Authorizatio	n
		Document Title		*	*	Document Tit	le:		**
	**	Issuing Authori	ty:	*	*	Issuing Autho	rity:		**
cument Number:	**	Document Nun	nber:	3	*	Document No	ımber:		**
piration Date (if any) (mm/dd/)	yyy): **	Expiration Date	(if any)(mi	m/dd/yyyy):	**	Expiration Da	ite (if any)(i	mm/dd/yyyy):	-
ocument Title:	**								-
uing Authority:	**	H	20						
cument Number:	**	ii	· .						•
piration Date (if any) (mm/dd/)	yyyy): **	il						3-D Barco	do
ocument Title:	**			*			Do No	ot Write in T	
suing Authority:	**	1 .							
ocument Number:	**								
xpiration Date (if any)(mm/dd/	(yyyy): **	11							6334
ettest, under penalty of poove-listed document(s) in ployee is authorized to the employee's first day of	appear to be g work in the Ur	enuine and to nited States.	relate to t	he employe	See in	ed, and (3) to t	he best o	ons.)	ledge th
gnature of Employer or Autho	orized Representa	ative	Date (mi	mm/dd/yyyy) Title of Employer or Authorized Representa			Representati	ve	
ast Name (Family Name)		First Name (Given Name) Employer's Bus			Business or Org	usiness or Organization Name			
imployer's Business or Organi	zation Address (Street Number and	d Name)	ity or Town			State	Zip Code	
Section 3. Reverificat									
. New Name (if applicable) La	ast Name (Family	Name) First Nan	ne (Given N	lame)	Middle I	nitial B. Date of	Rehire (if a	applicable) (f	онисалуу
. If employee's previous grant presented that establishes of	of employment au	ithorization has ex	pired, provid	de the informat	ion for th	e document from	List A or Li	st C the empl	oyee
ocument Title:			ument Nur			**	Expiration I	Date (if any)(r	mm/dd/yy
		e best of my kn	and a days	Gala amalan			A to the I		

Section 2. Employer or Authorized Representative Review and Verification

- Substantive unless stated in Section 2 or 3 or a legible copy is attached
- ** Substantive unless a legible copy is attached

Form L-9 03/08/13 N . Page 8 of 9

Most Common I-9 Related Penalties



Employment Verification and Unlawful Employment of Aliens Penalties

VIOLATION

CURRENT PENALTY

SENATE BILL 744

I-9 Preparation:

Paperwork violations

\$ 110 - \$ 1,100

(per individual)

First order

Second order

Third order

\$ 500 - \$ 2,000

\$1,000 - \$ 4,000

\$2,000 - \$ 8,000

Unlawful employment of

unauthorized aliens:

First <u>order</u>

Second <u>order</u>

Third order

(per unauthorized alien)

375 - \$ 3,200

\$ 3,500 - \$ 7,500

\$ 3,200 - \$ 6,500

\$ 5,000 - \$ 15,000

\$ 4,300 - \$16,000

\$10,000 - \$25,000



ICE I-9 Penalty Calculation

Base Fine for Substantive and Uncorrected Technical Violations

- Number of I-9s with Violations Divided by Number of I-9s Required to <u>be Maintained</u>
- The standard fine amount is per I-9
- Example

STANDARD FINE AMOUNT

1st OFFENSE	2 ND OFFENSE	3 RD OFFENSE
\$110-\$1100	\$110-1100	\$110-1100
\$935	\$1,100	\$1,100
	\$110-\$1100	\$110-\$1100 \$110-1100



ICE Penalty Calculation for Knowingly Hiring Violations

Base Fine for Knowingly Hiring / Continuing to Employ Violations

- Number of Violations Divided by Number of I-9s Required to be Maintained
- Tiers relate to 1st, 2nd or 3rd time violators
- Example

STANDARD FINE AMOUNT

KNOWINGLY HIRE AND	FIRST TIER	SECOND TIER	THIRD TIER
CONTINUING TO	\$375-3,200	\$3,200-\$6,500	\$4,300-\$16,000
EMPLOY VIOLATIONS			
20%-29%	\$1,315	\$4,300	\$8,200



ICE I-9 Penalty Calculation (continued)

Base Fine Enhancement or Mitigation Matrix (cumulative)

- Plus or minus 5% or Neutral
- Factors

- Business Size	+5%	-5%	+/- 0%
- Good faith	+5%	-5%	+/- 0%
- Seriousness	+5%	-5%	+/- 0%
- Unauthorized Aliens	+5%	-5%	+/- 0%
- History	+5%	-5%	+/- 0%



Criminal Violations

FELONY (3-20 or more years of imprisonment, \$250,000-\$500,000 fines, forfeitures)

- Making false statements;
- Document fraud;
- Identity theft;
- Alien smuggling;
- Alien harboring;
- Worker exploitation;
- Money laundering.

MISDEMEANOR (fine and/or 6 months imprisonment)

Pattern or Practice



Other Sanctions

- Rehire complainant
- Cease & desist from unfair immigration-related practices
- Order to comply with I-9 procedures for 3 years
- Post notices, educate, train personnel
- Back pay
- Lift restrictions on employee
- Remove false warnings or reviews from employee's personnel file
- Debarment from government contracts



Other Potential Ramifications

- Significant Potential Work Disruption
- Adverse Impact on Business Reputation
- Inability to Meet Contractual Provisions Requiring Compliance



"An Ounce of Prevention is Worth a Pound of ICE"

Proper Completion of the Form I-9

Passing a Forensic ICE Auditor's Scrutiny



"GOOD FAITH" Compliance

- Provides a defense to a charge of knowingly hiring or continuing to employ an unauthorized person
- Allows for correction of technical errors on the Form I-9 without penalty
- Mitigates the amount of any civil penalty



Preparation = Performance I-9 Training Program

Goal

Good Faith Compliance

Elements

- Whose employment eligibility must be verified
- Use of correct version of the I-9 Form
- Retention requirements
- Evaluation of documents presented
- Reverification requirements
- Proper completion of sections 1-3
- Common errors (based on internal audit)
- Correction, Copying, and Storage
- Use of explanatory memoranda
- Government guidance



Comprehensive Approach to an I-9 Internal Review

- Is there an I-9 for each employee on the payroll?
- Does the date of hire on the payroll match the date in Section 2?
- Are I-9's for former employees maintained in a separate file and are they being retained for the required period of time?
- Is the I-9 form the correct version based on the date of initial hire and date of reverification?
- Is the documentation on the acceptable list of documents?
- Is the I-9 completed properly?
- Does the documentation still appear to be genuine and relate to the employee?
- Documentation of Review Findings?
- Corrective Action?



Fraudulent Documents Abound



Recognizing Fraudulent Documents



Authenticity of Documents

- Establish Identity and Work Authorization
- Appear "Genuine On Their Face"
- Relate to the Individual
- Not Forged, Tampered or Fraudulent
- Further Inquiries?
- Employer Not Detective but because of published guides expectation for scrutiny is higher.
- Discrimination Issues





NOTE FACIAL ANGLE



INS A# 022-345-012

Birthdate Category 10/04149 P26

Course of Birth Cana

CARD EXPIRES 11/11/94 Resident Since 17/01/97

NOTE DOJ SEAL

EACH LINE HAS 30 CHARACTERS

C1USA0223456791EAC9730053465<< 4910040M94<u>110</u>14<u>C</u>AN<<<<<<<<< CRITTENDEN<</LEE<W<<<<<<<<<

TWO SPACES

ONE SPACE

PHOTO SIDE

U.S. DEPARTMENT OF JUSTICE Immigration and Naturalization Service

PERMANENT RESIDENT CARD

The person identified by this card is authorized to work and reside in the U.S.





REVERSE



PERMANENT RESIDENT CARD

NAME VOID, VOID V

NOTE FACIAL ANGLE

A# 000-000-039

NEW DHS SEAL

Birthdate VAR Tegory Se 01/01/20 F Country of Sector Se El Sa Vandr

resident Since 01/01/80

SERVICE CENTER RECEIPT #

- EAC (VERMONT) - SRC (TEXAS) - LIN (NEBRASKA)

-WAC (CALIFORNIA)
-MSC (Natural) ?

BIRTHDATE

EXPIRATION DATE


COUNTRY ABBREVIATION

PHOTO SIDE

UNITED STATES OF AMERICA Department of Homeland Security

PERMANENT RESIDENT CARD

The second identified by this card is authorized to work and reside in the U.S.





REVERSE

New Version of the Permanent Resident Card





- USCIS # is the person's A number and should match the numbers following USA in the 1st line on the back of the card.
- First set of numbers in the 2nd line on the back is the birthdate in YY/MM/DD format.
- The second set of numbers in the 2nd line on the back is the expiration date of the card in YY/MM/DD format.



New Permanent Resident Card Security Features





ICE Mindset – What is Your Company's "Image"



James Gibbons, of HSI Chicago and Daniel Dreckman of Wright Construction Services



The IMAGE Program

Goal

 Minimize vulnerabilities resulting in unlawful employment

Requirements

- Complete the IMAGE Self-Assessment Questionnaire
- Enroll in E-Verify within 60 days
- Adopt a written hiring and I-9 policy
- Conduct an annual internal Form I-9 audit
- Submit to an ICE I-9 Inspection
- Sign an official IMAGE partnership agreement
- Commit to BEST EMPLOYMENT PRACTICES



The IMAGE Program (continued)

- Benefits
 - Employer Training
 - Reduced unauthorized employment
 - Minimized use of fraudulent documents
 - Protected workforce integrity and stability
 - Protected company image and lawsuit avoidance
 - Waived fines (if <50% contain substantive violations)
 - Mitigated fines (if > 50% contained substantive violations)
 - Two-year break from I-9 inspections



IMAGE Best Employment Practices

The Coming Industry Standard

- Use E-Verify
- Use Social Security Number Verification Service (SSNVS) for wage reporting purposes
- Adopt a written hiring and I-9 policy
- Establish an internal compliance and training program
- Form I-9 and E-Verify processes completed only by trained individuals
- Conduct annual I-9 audits



IMAGE Best Employment Practices (continued)

- Report credible information of suspected criminal misconduct
- Ensure contractors establish I-9 procedures
- Establish procedures for responding to government notifications
- Establish a tip line mechanism to report suspected unauthorized workers
- Adopt policies, practices and safeguards
- Maintain copies of verified documents for new hires



E-Verify and the Governor's Executive Order



E-Verify

The federal government's electronic online system for confirmation of an employer's Form I-9 employment eligibility verification.



E-Verify (continued)

- Voluntary under federal law
 - But mandatory if a federal contractor
 - May opt to E-Verify all employees
- Numerous states have made it mandatory
 - Must comport with federal requirements for use



Florida Governor's Executive Orders on E-Verify

- Executive Order 11-116 (May 27, 2011)
 (Superseding Executive Order 11-02)
 - All <u>new</u> agency employees
 - All <u>new</u> contractor employees hired during the contract term
 - Contracts in excess of a nominal value
 - Such contracts to include an express requirement for the use of E-Verify for all new employees hired by the subcontractor during the contract term



Electronic I-9 Systems



"Buyer Beware" - Electronic I-9 Creation and Storage

- The electronic creation and retention of Form I-9s is authorized
- ICE does not certify vendors of I-9 software.
- Recent Case
 - Rose Acre Farms allegedly used an electronic I-9 system that demanded LIST A documents for non U.S. citizens and that allowed the employer to complete Section 1 for all employees
- There are rigid standards for electronic record keeping, signed electronic signatures and audit trails (data integrity).
- Recent Case
 - Abercrombie & Fitch paid a \$1 million penalty when an ICE audit revealed that their proprietary I-9 platform did not contain an audit trail.



"Buyer Beware" – Electronic I-9 Creation and Storage (continued)

- An electronic I-9 System must include:
- Reasonable controls to ensure the integrity, accuracy and reliability of the electronic generation or storage system
- Reasonable controls to prevent and detect the unauthorized or accidental creation of, addition to, alteration of, deletion of, or deterioration of an electronically completed or stored Form I-9
- An inspection and quality assurance program evidenced by regular evaluations of the electronic generation or storage system
- A retrieval system that includes an indexing system that permits the identification and retrieval for viewing or reproducing
- The ability to reproduce legible and readable hardcopies.



A Due Diligence Team is Essential

Team should include HR, IT and Legal Examples of Potential Inquiries

- Who owns the data? Where is it stored? There may be a DHS requirement that electronic I-9 data must kept in the U.S.
- What happens if the vendor ceases operations? Can the Company get its data?
- What happens if the Company sues the vendor? Will the vendor prevent timely access to the data during arbitration/litigation? USCIS regulations establish that the failure of an employer to timely provide I-9s for governmental inspection is a violation of the retention requirements
- What happens if the vendor system is not accessible? There
 are strict time limits for completion of the I-9 by the
 employee and by the employer.
- Who performs the legal review of the software for compliance?
- Does the Vendor provide indemnification for an errors caused by the software?



Comprehensive Proactive Approach to Compliance

- Review and update <u>written policies and procedures</u> on maintaining a legal workforce
 - I-9 Completion
 - Preventing immigration-related discrimination
 - ICE visit
 - SSA No-match
- Review Electronic I-9 Software Processes
- Annual training
- Annual internal I-9 audit
- Develop E-Verify strategy
- Other IMAGE best practices



Summary

"BEGIN THE I-9 PROCESS WITH THE END IN MIND"

- The EEV Framework
- Preparing for the 'ICE Age'
 - Why employers are sanctioned
 - Government audits Silent Worksite Raids
 - Penalties
 - Passing forensic ICE auditor scrutiny
- ICE Mindset What is your IMAGE
- E-Verify
- Electronic I-9s "Buyer Beware"
- Comprehensive Compliance Program



